



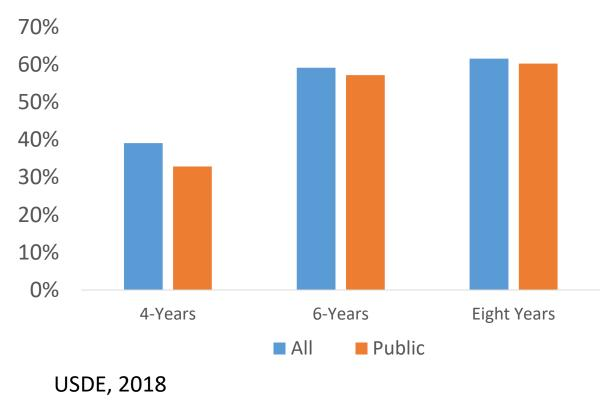
High School GPA and ACT Scores as Predictors of 'On-Time' Graduation

Donald M. Johnson, University of Arkansas Catherine W. Shoulders, University of Arkansas Leslie D. Edgar, University of Georgia



Background

Graduation Rates, 2006 and 2010 Cohorts





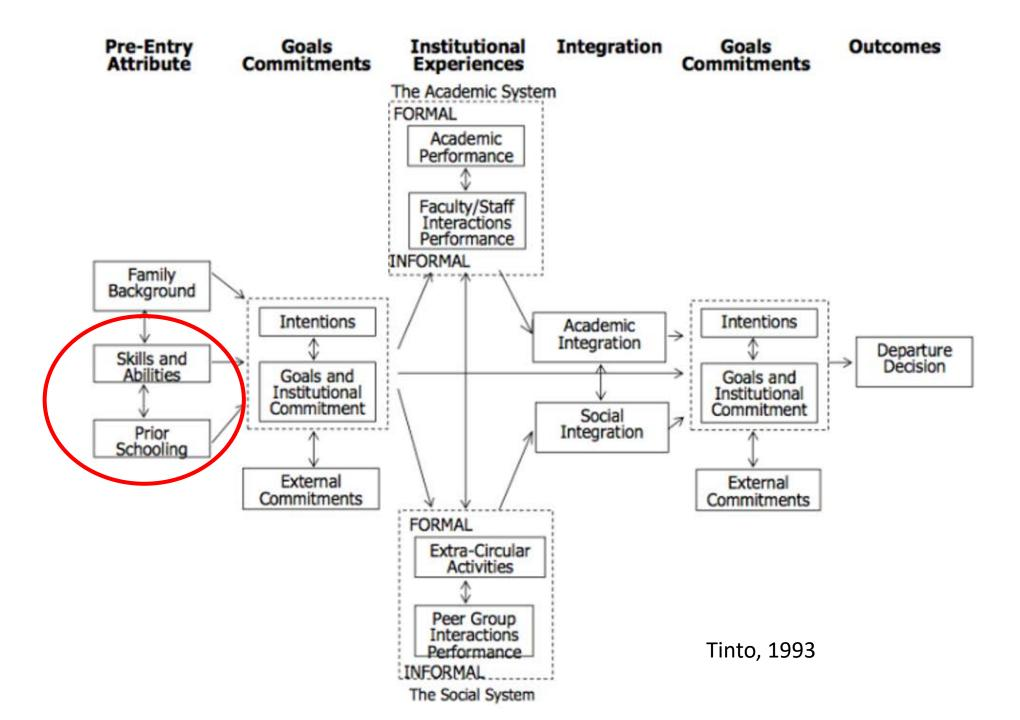
Finish











Objectives

- Describe composite ACT (CACT), high school GPA (HSGPA), and fouryear graduation trends for FTFSF entering AFLS from 1998 to 2012;
- Determine the extent to which year of entry and student pre-entry characteristics (HSGPA and CACT) can predict four-year graduation for FTFSF entering AFLS from 1998 to 2012.

Methods

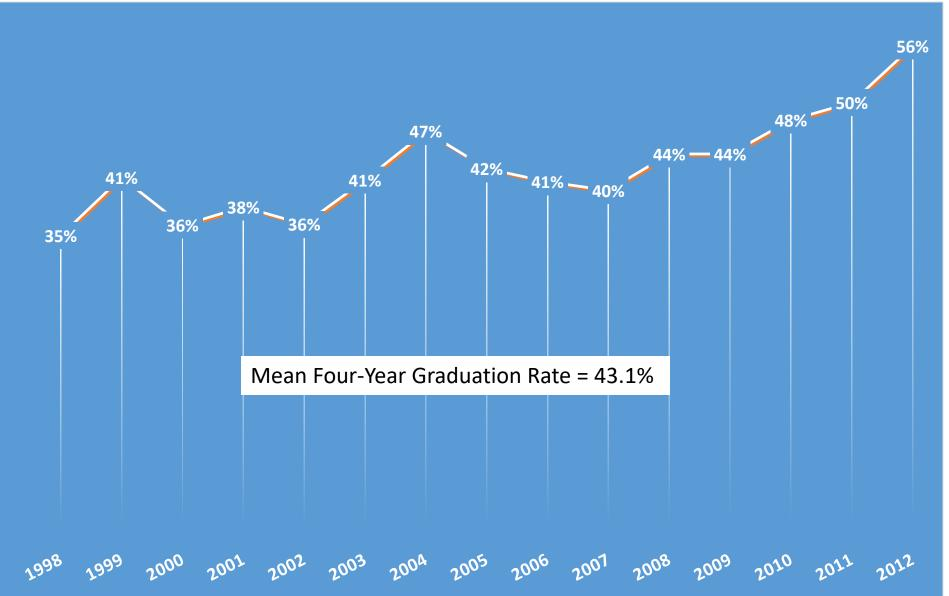
- Population: All FTFSF entering AFLS from fall 1998 to fall 2012 (N = 2755)
- IRB approval; data obtained from Office of Institutional Research
- SAS 9.4 Descriptive statistics and logistic regression
 - Graduates vs. non-graduates
 - HSGPA and CACT converted to *z* scores



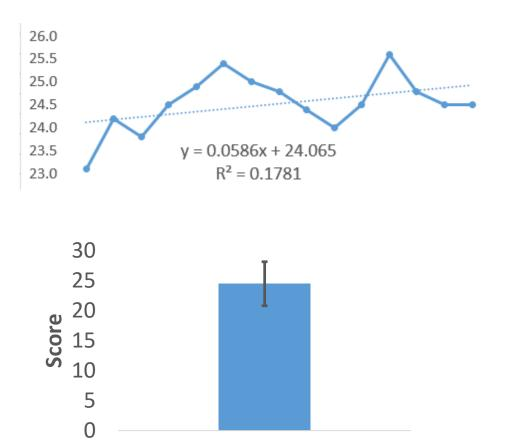
Results

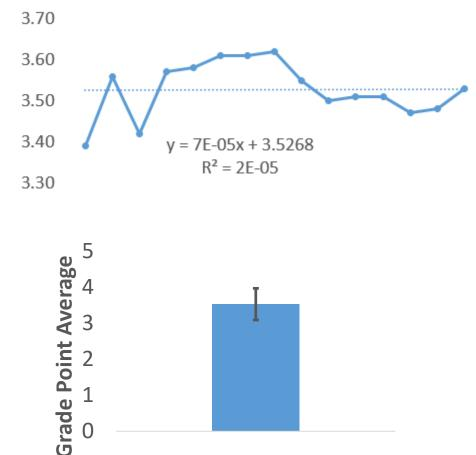


Four-Year Graduation Rates, 1998 – 2012 Cohorts



Mean CACT Score and HSGPA, 1998-2012 and Overall





HSGPA *M* = 3.53, *SD* = 0.44

CACT *M* = 24.49, *SD* = 3.67

Logistic Regression Results

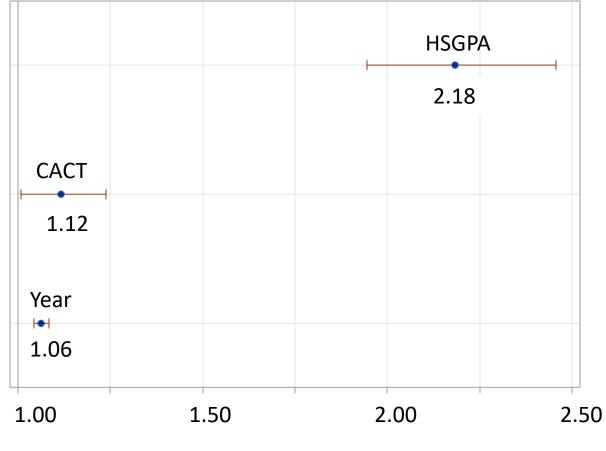
	df	B (SE)	χ2	р
Intercept	1	-0.86 (0.10)	79.51	<.001
HSGPA	1	0.78 (0.06)	172.52	<.001
CACT	1	0.11 (0.05)	4.57	.032
Year	1	0.06 (0.01)	39.96	<.001

Wald χ2 (3) = 319.62, *p* < .001;

Association of Predicted and Actual Outcome

- Concordant pairs = 71.1%
- Discordant pairs = 28.6%
- Tied pairs = 0.3%

(Total pairs = 1534 non-grads x 1193 grads = 1,830,062)



Odds Ratios

Conclusions and Recommendations

- The relative odds of FTFSF graduating in four years increased by:
 - 118% for each SD (0.44) increase in HSGPA
 - 12% for each SD (3.67) increase in CACT
 - 6% for each subsequent **year** of entry

Recruit high-GPA freshmen

Use results to identify and provide services to lower-HSGPA students

Focus more on HSGPA and less on CACT

Incremental improvement is occurring

Conclusions and Recommendations

• Pre-entry academic variables produced relatively robust prediction of four-year graduation for FTFSF in AFLS

Further research is needed to identify additional predictors of four-year graduation

Thank You!

