# Is STEM Experience Related to Student Grades in Food and Agricultural Chemistry?


MADDISON MAY, ELIZABETH WALKER, SARAH LANCASTER



# AGR 300: Food and Ag

Chemistry

- Typically taken during junior year
- Tailored to meet needs of Agriculture majors
  - Emphases applied organic chemistry and biochemistry





## **Objective**

 Evaluate relationship between prior academic preparation and student performance in AGR 300

#### Hypothesis

Students with more STEM experience will earn better grades







### Methods

#### **VARIABLES**

- Age
- Credit Hours
- Pre Test Scores
- GPA
- ACT
- Amount of STEM classes





### Methods

#### **DATA ANALYSIS**

Analysis of Variance

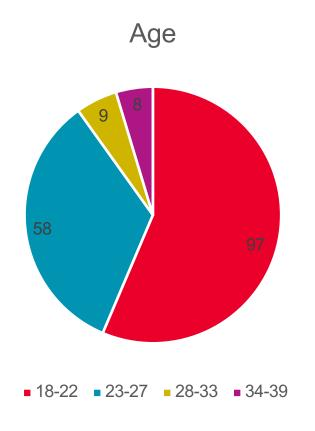
Correlation

Stepwise Regression

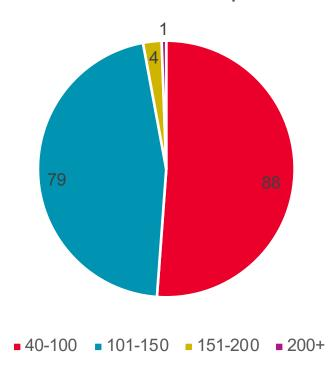




#### **STUDENT BACKGROUNDS**



#### Credit hours completed

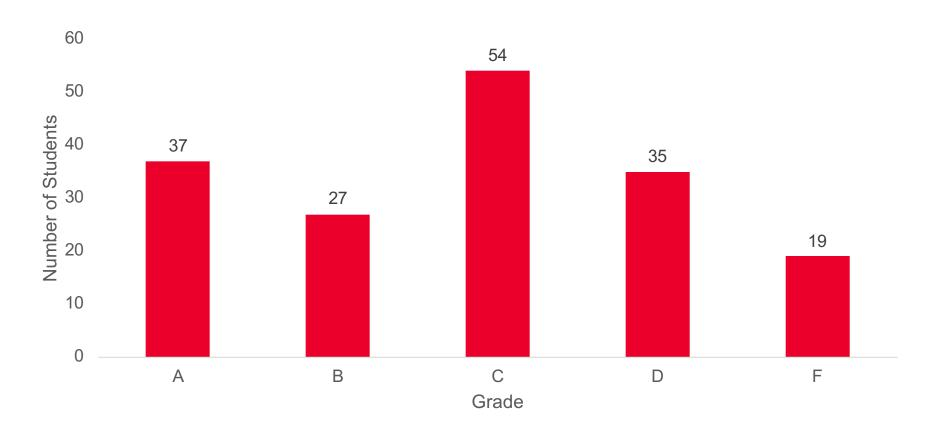






## Average Student Grade

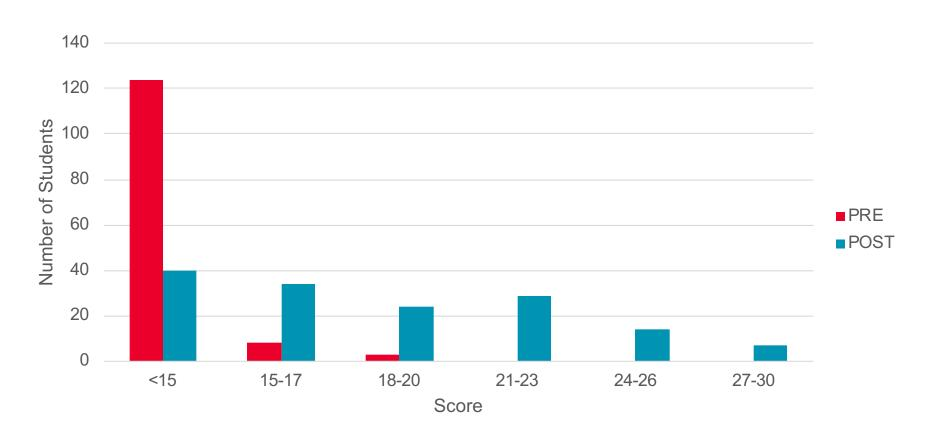
#### **FOOD AND AGRICULTURE CHEMISTRY**







#### **PRE/POST TEST SCORES**







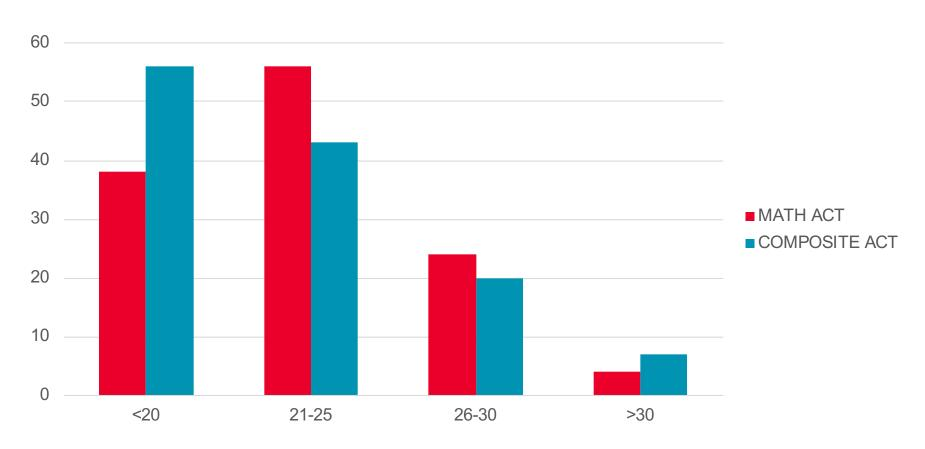
#### **GPA**







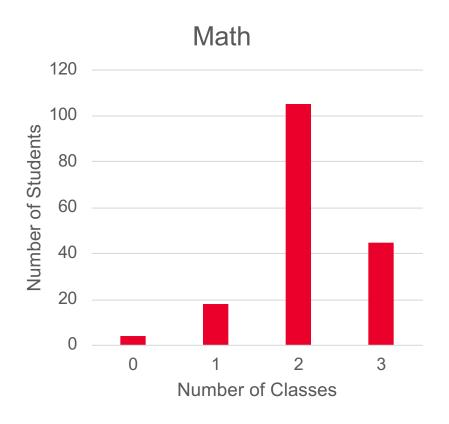
#### **ACT SCORES**

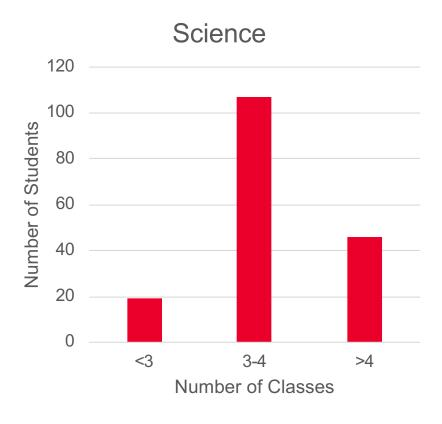






#### **PRIOR STEM COURSES**









## **Regression Analysis**

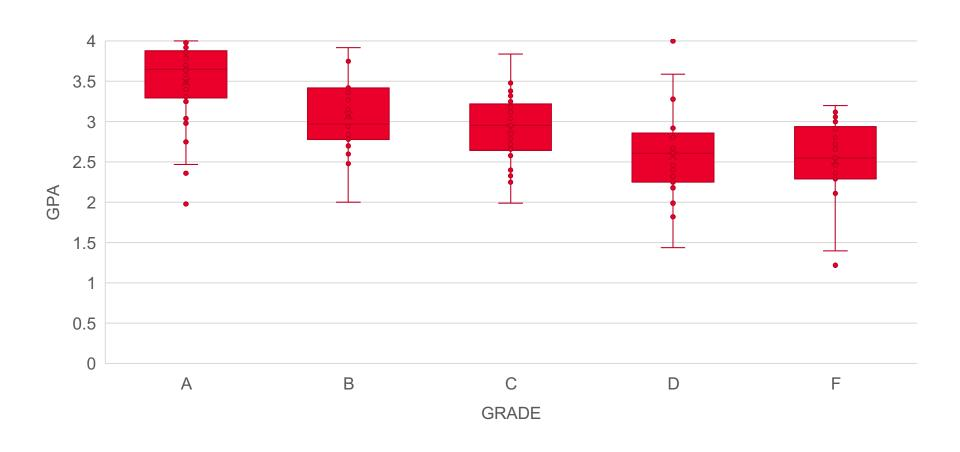
MODEL R<sup>2</sup> 0.40

Variable	Partial R <sup>2</sup>	F value	Pr>F
GPA	0.35	50.41	<0.0001
Pre test	0.05	7.35	0.0080

Grade =  $-1.222 \pm 0.22 \text{*GPA} - 0.097 \pm 0.04 \text{*Pretestscore} + 7.448$ 



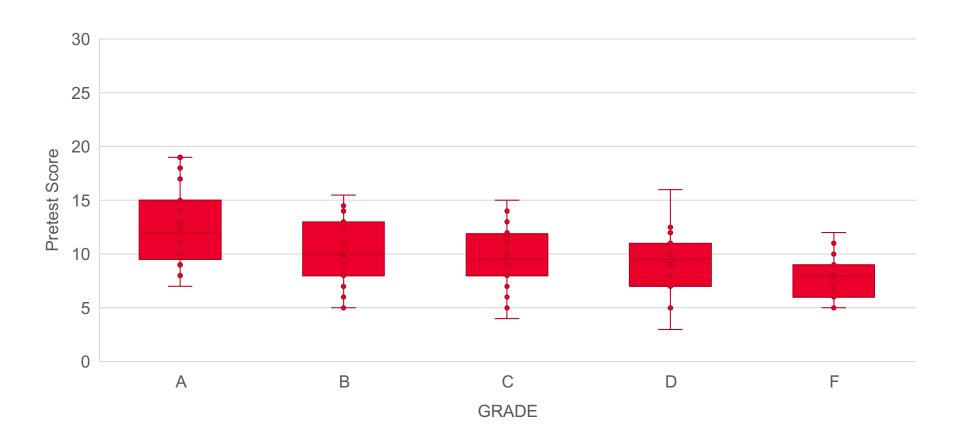
### Student Grade and GPA







#### **Student Grade and Pretest Score**







### **Conclusions**

Number of STEM courses had little effect

Student GPA prior to course was best predictor

Grit is more important that ability?

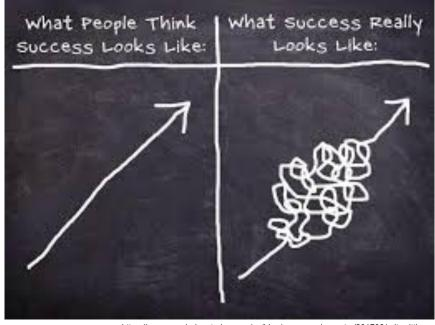




### **Future Research**

Consider 'highest' STEM course and grades

Measure grit



https://www.psychologytoday.com/us/blog/unmapped-country/201708/grit-grittier

