IOWA STATE UNIVERSITY

Center for Excellence in Learning and Teaching

Advancing Your Scholarly Teaching into the Scholarship of Teaching and Learning (SoTL)

Dr. Ann Marie VanDerZanden

Dr. Cindy Haynes

Iowa State University

Workshop Objectives and Outcomes

- Upon completion of the workshop participants will have:
 - Identified and developed a researchable question
 - Developed a framework and protocol for data collection
 - Completed a project timeline including milestones

Workshop Agenda

- Introductions
- Sorting activity
- Discuss pre-reading in small groups and summarize in large group
- Identify and develop research question; refine with group input
- Data collection protocol
- Develop individualized research timeline
- Wrap up

Pre-reading Discussion

- Is there a particularly effective method you have used to increase student learning, and can you document its effectiveness?
- What more would you like to know about the effects of your course design and teaching on student learning?
- Are there challenges you have encountered (attendance, incivility, poor performance, etc.) you would like to improve?

Generating a Research Question



http://www.playbuzz.com/


Sample Research Question

A. Do students learn better in small classes?

B. Is student performance on a final exam higher for those students in the 20-student section of Hort 481 or the 250-student section of Hort 481.

Designing the Study

- What group do you want to study?
- How many people will be in the group?
- Where will you conduct the study?
- Will you need a comparison group?



- Pilot study?
- Collaborator?

Data Collection Protocol

- What type of data will help you answer your research question
 - direct vs. indirect measures
 - qualitative vs. quantitative data

Data Types

Direct measure

- Course assignments
- Exam scores
- Portfolios
- Presentations

Indirect measure

- Student feedback and reflections
- Survey related to the research question
- Focus groups

Data Types

Quantitative

- Deals with numbers
- Data which can be measured

Qualitative

- Data can be observed but not measured
- Deals with descriptors

Latte Example

Quantitative

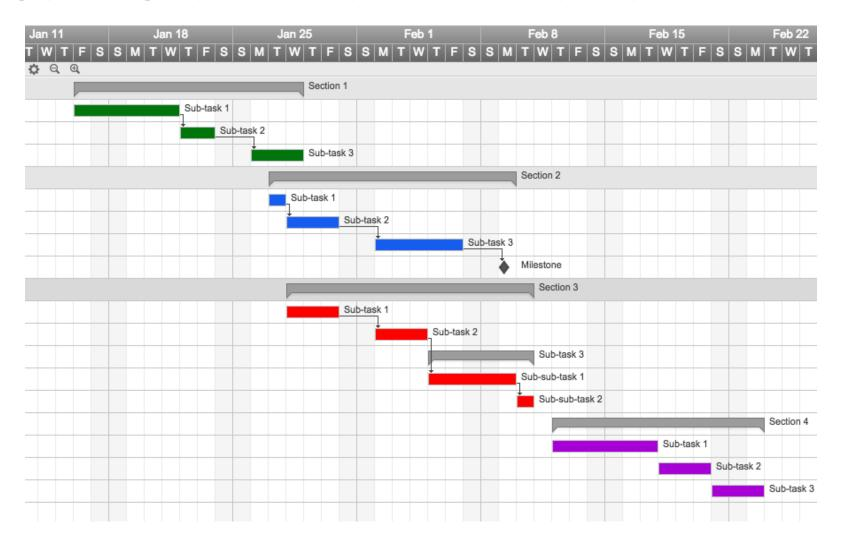
- 12 ounces of latte
- Serving temp.= 150° F
- Serving cup= 7 inches tall
- Cost: \$4.95

Qualitative

- Robust aroma
- Frothy appearance
- Strong taste
- White mug


Example adapted from http://regentsprep.org/regents/math/algebra/AD1/qualquant.htm

Gantt Chart Research Timeline



Data Analysis

- Statistical analysis
- Thematic analysis
- A combination of both



Cross, K., & Steadman, M. (1996). Classroom research: Implementing the scholarship of teaching. San Francisco, CA: Jossey-Bass.

Individual Research Timeline

- Determine research question
- Background literature review
 - Searchable keywords
- Design the research study
- IRB (Institutional Review Board) application/approval
- Publication venues (timelines)
 - http://www.celt.iastate.edu/for-faculty/sotl/teaching-relatedjournals/agriculture/

Thank you!

ISU CELT :: http://www.celt.iastate.edu/

Acknowledgement:

Sara Marcketti, Associate Director for SoTL

Ann Marie :: vanderza@iastate.edu

Cindy::chaynes@iastate.edu